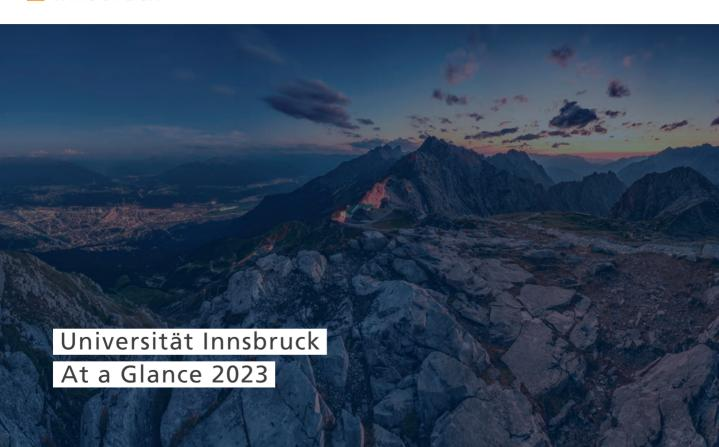
# universität innsbruck



## At a **Glance**

Students (total)	<b>27,867</b> (persons)
International students	13,758 (49.4%)
Graduates	4,206
Programs	133
Lectures	Approx. 4,000/semester
Staff (total)	5,582 (persons)
Academic	3,992 (persons)
Non-academic	1,590 (persons)
Publications	4,633
Publications in Web of Science	1,474
Co-authored with international scholars	70.8%
Budget (total)	366.1 million Euro
Third-party funding and other revenue	76.9 million Euro

#### Foreword

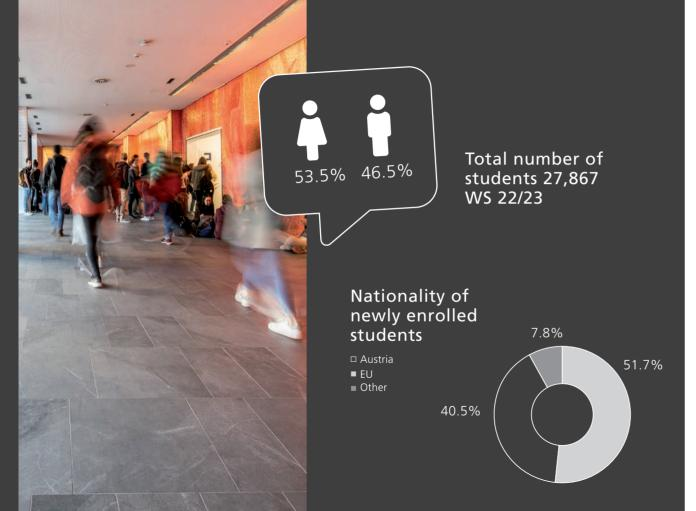
With this brochure we invite you to explore our university by the numbers. Despite the ongoing challenges (the COVID-19 pandemic, the inflationary wave, the scarcity of qualified staff) and pending budget cuts, our students, faculty and staff continued to show strength and achieve excellence in teaching, learning and research.

Significant progress and exceptional accomplishments have been made in key priority areas by our university. As an illustration, through collaborative efforts, we achieved the publication of approximately 1,500 articles in leading international journals and secured over 63 million euros in external funding in 2022. The high appeal to international students (49.4%) and international researchers (47.2%) is a remarkable testament to our university's international focus and recognition.

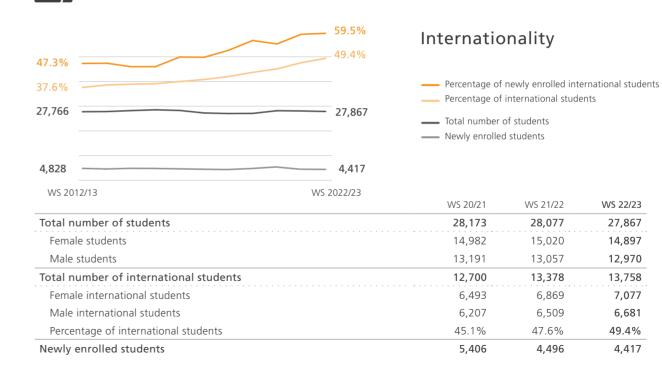
I am honored to lead the Universität Innsbruck in the coming years. We will approach this task with enthusiasm and a clear sense of responsibility, working together as a team. I believe that we can collectively build on our accomplishments to move our university to the next level.

Dr. Verous les feel

Univ.-Prof. Dr. Veronika Sexl Rector of the Universität Innsbruck



#### Number of students



30,378 Program enrollments

Faculty of Architecture

Faculty of Biology

Faculty of Business and Management

Faculty of Educational Sciences

Faculty of Chemistry and Pharmacy

Faculty of Psychology and Sport Science School of Social and Political Sciences

Faculty of Language, Literature and Culture

Faculty of Mathematics, Computer Science and Physics

Faculty of Teacher Education

Faculty of Catholic Theology

Faculty of Law

Total

Faculty of Philosophy and History

#### Program enrollments Winter term 2022/23 per Faculty

(Bachelor, Master, Diploma, Doctorate)

Faculty of Geo- and Atmospheric Sciences 594 782 1,376

30,378

#### Enrollments and Graduates



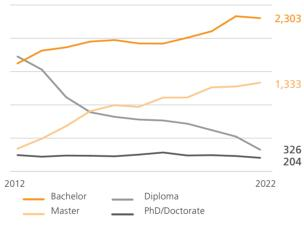


Graduates Academic year 2021/22 per faculty

(Bachelor, Master, Diploma, Doctorate)

universität innsbruck

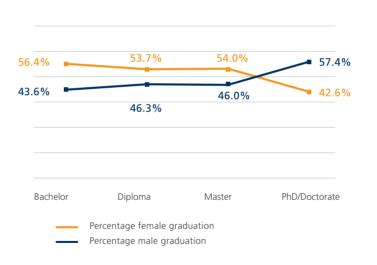
#### Degrees awarded



#### Degrees.

The Bologna Process was designed to harmonize study programs and to promote student mobility throughout Europe. The most significant change was the conversion of the study programs to the three-cycle system Bachelor/ Master/PhD.

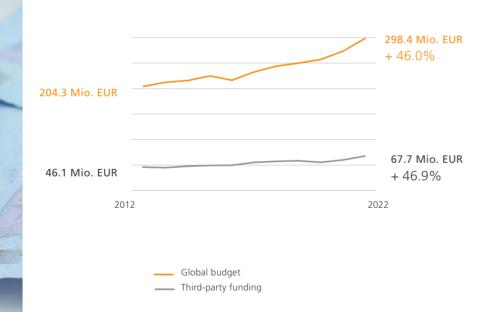
#### Degrees - Gender Ratio



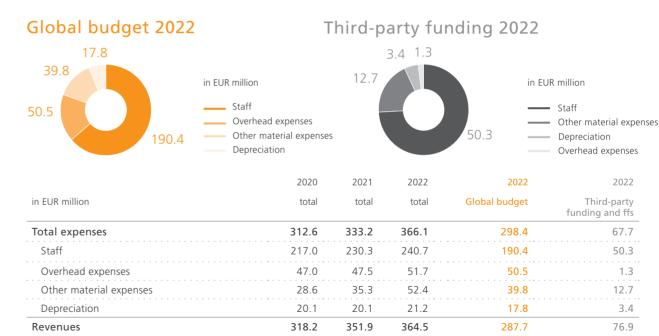
# Gender ratio of graduates in 2021/22

Bachelor, Master, Diploma and Phd/Doctorate degrees awarded

### Long term development of budget







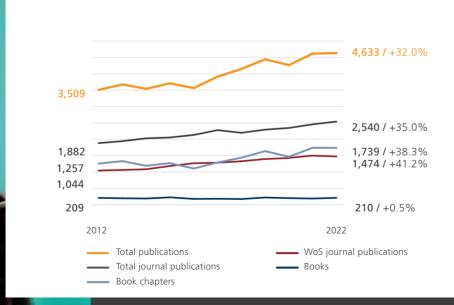
# Long term development of third-party funding



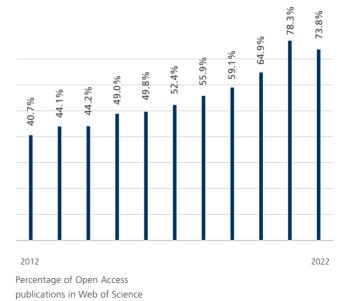
#### Third-party funding

in EUR	2020	2021	2022
Third-party funding from public sector	39,743,005	46,453,036	51,579,956
Austrian Science Fund	16,177,918	18,192,877	20,152,163
Federal and Provincial Governments, Municipalities and other public entities	11,754,884	13,329,331	14,540,731
European Union and other international organizations	7,746,547	8,869,201	9,767,847
Austrian Research Promotion Agency	4,063,656	6,061,627	7,119,214
Companies	5,937,736	4,811,435	6,130,241
Other third-party funding	4,412,252	5,338,605	5,319,265
Total	50,092,993	56,603,077	63,029,462

## Long term development of publications

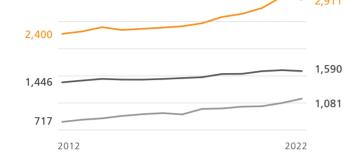


# Open Access publications in Web of Science (WoS)



70.8% of all publications in Web of Science are co-authored with international scholars.

Staff 5,582 total



Academic staff Non-academic staff Third-party funded staff

	2020	2021	2022	female	male
Total number of academic staff	3,695	3,966	3,992	1,677	2,315
Professors	282	300	313	90	223
Other academic staff	2,472	2,665	2,598	1,146	1,452
Third-party funded staff	941	1,001	1,081	441	640
Non-academic staff	1,588	1,607	1,590	958	632
Total	5,283	5,573	5,582	2,635	2,947



2012

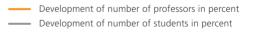
#### Professors per student

Supervisory ratio improved by 25% over the last 10 years.

		2012	2022
	Professors	361	479
+32.7%	Students	27,766	27,867
	Supervisory ratio	1:77	1:58

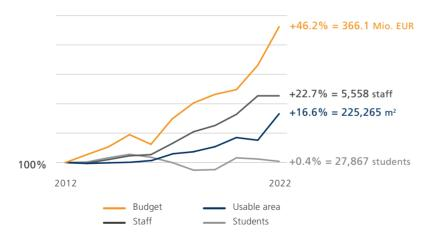
+0.4%

2022





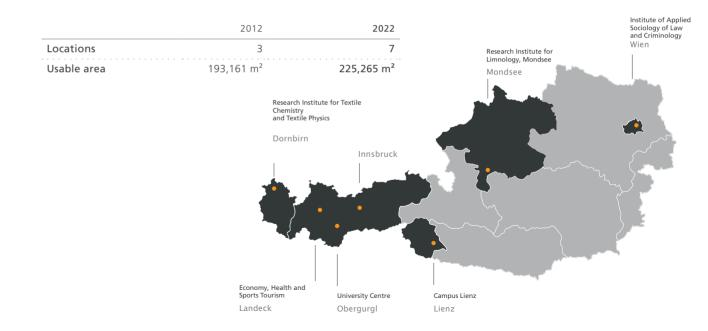
### Resources and infrastructure



#### Development of the parameters

"Budget", "Students", "Staff" and "Usable area" in comparison.

#### **a** Infrastructure



#### Imprint

Concept and coordination: Office of Public Relations, Research Information
Unit | Graphics and design: Office of Public Relations | Photo credits:
Universität Innsbruck, pexels.com, unsplash, colourbox.de, innsbruckphoto.at,
freepix | Print: Agentur Taurus

© BfÖ 2023

Universität Innsbruck Christoph-Probst-Platz, Innrain 52 A-6020 Innsbruck

**(f) (a) (b) (b) (b) (b) (c) (c) (d) (d) (d) (e) (d) (e) (e)** 

